

Source: Nevada Public Radio

COVID IN THE WORKFORCE

Prepared for:



2022 Nevada Transportation Conference May 17, 2022

Prepared by:

RCG
economics

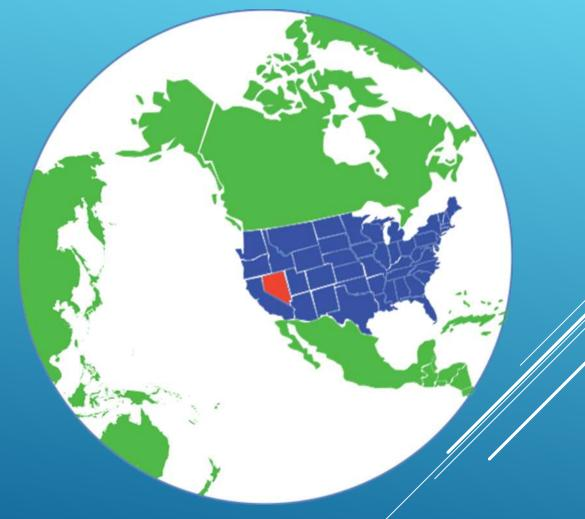
THE TRUE VALUE OF AN ECONOMIST

An economist is someone who finds something that works in practice and wonders whether it would work in theory.

-- Anonymous



NEVADA'S PLACE ON THE GLOBE





Source: HighTower marketing & graphics team

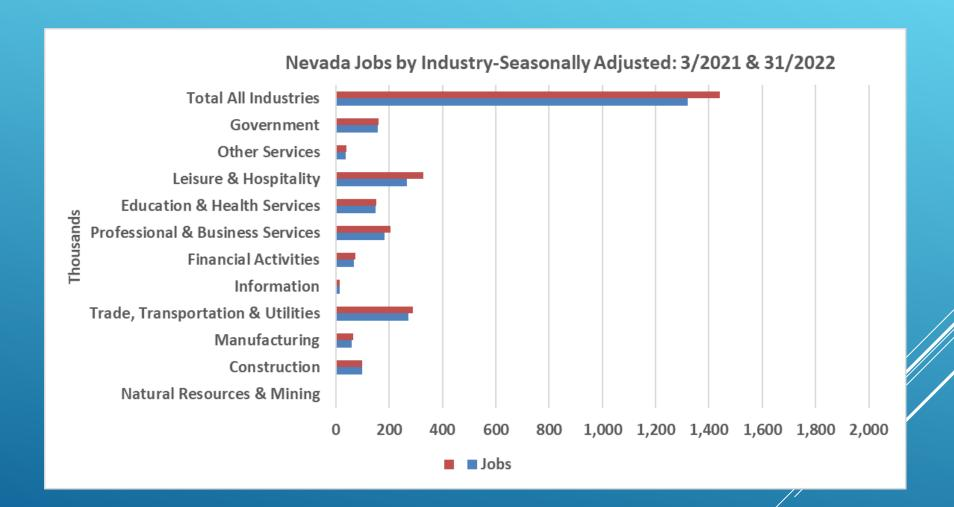
NEVADA'S ECONOMY



Source: First Financial

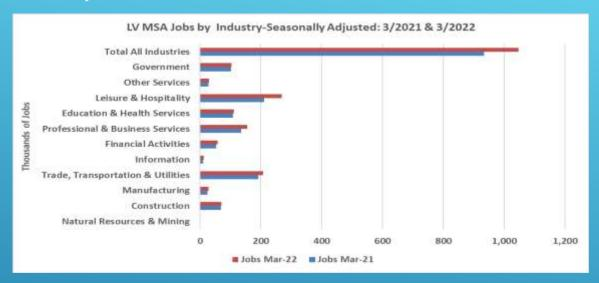


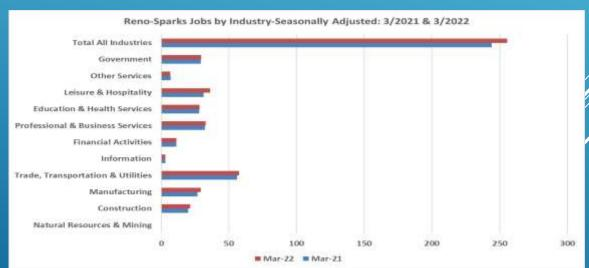
NV Diversification Part 1.0: Top largest job sectors: L&H, TT&U & Prof. & Bus. Services





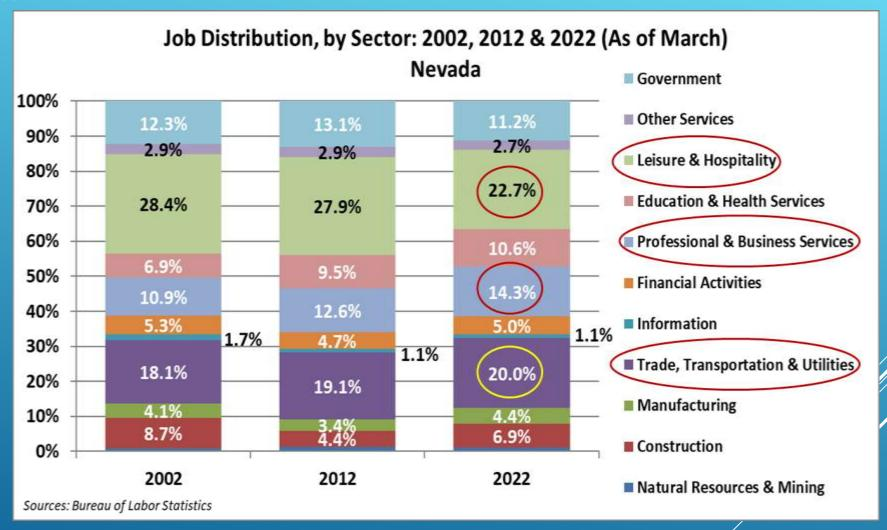
LV & R-S Diversification #1.1: Top largest job sectors also: TT&U, L&H & Prof Services





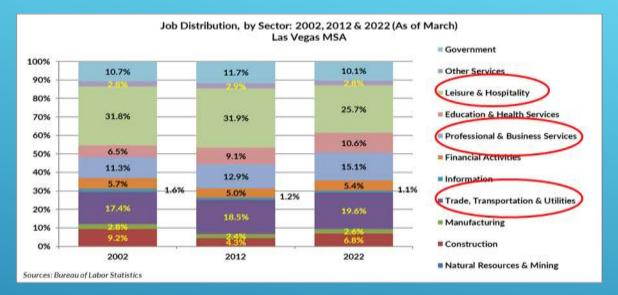


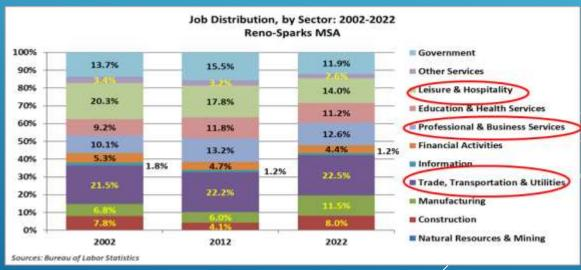
NV Diversification Part 2.0:Top 3 largest job sectors % of total





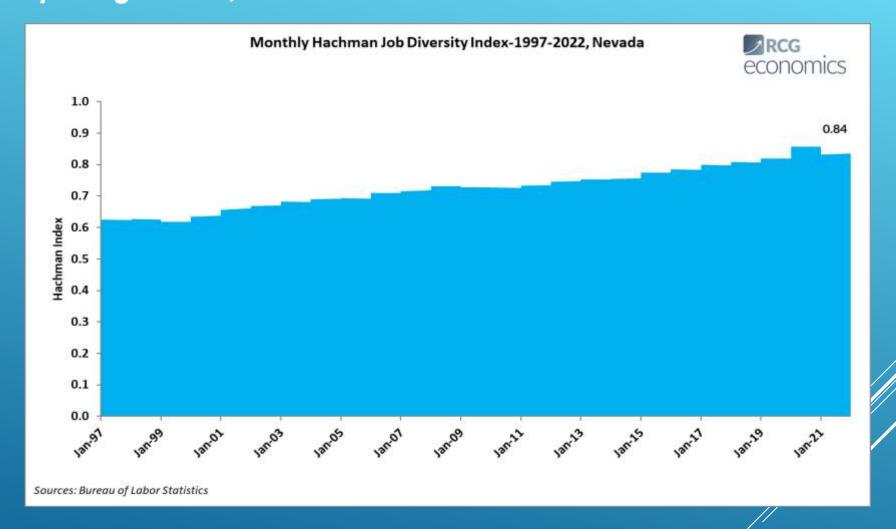
LV & R-S Diversification #2.1: Top largest job sectors % of total





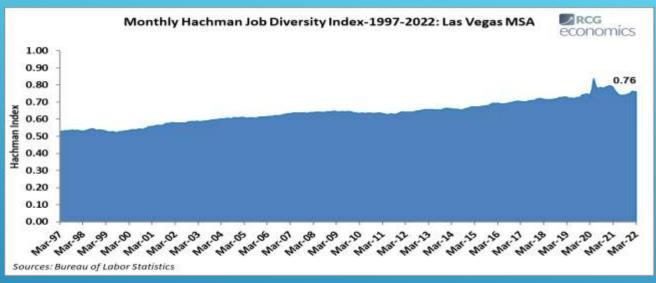


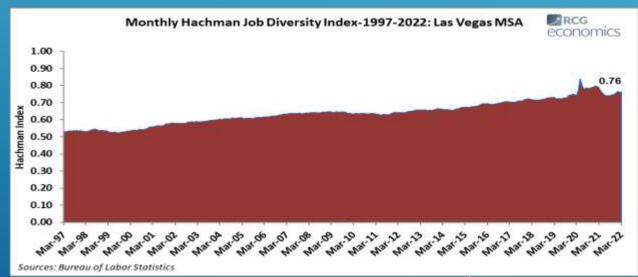
NV Diversification Part 3.0: Nevada lags the U.S. (=1.00) & competing states; all above .90





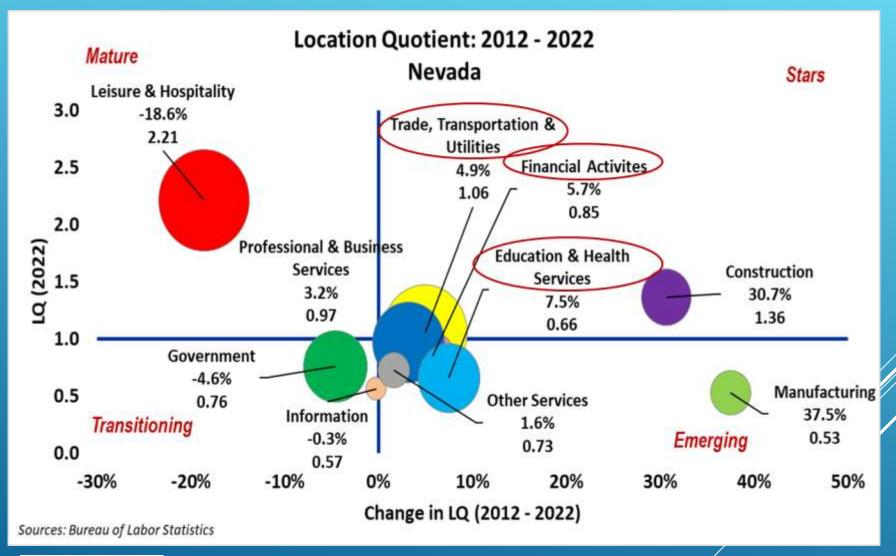
LV & R-S Diversification Part 3.1: Las Vegas Iowers Nevada's #; the bright spot Competing states are all above .90





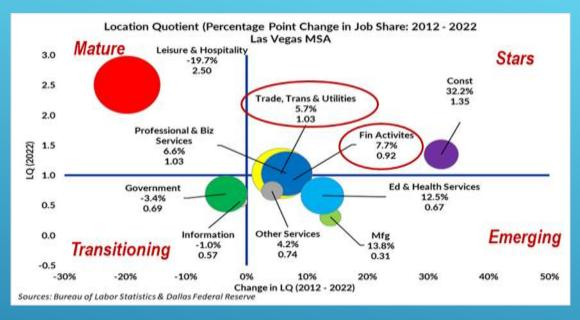


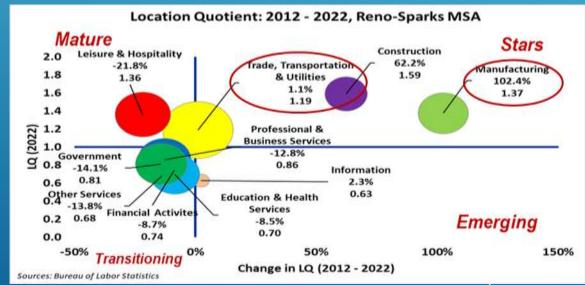
Diversification part 4.0: Look to the right, mainly upper right





LV & R-S Diversification #4.1: look to the right







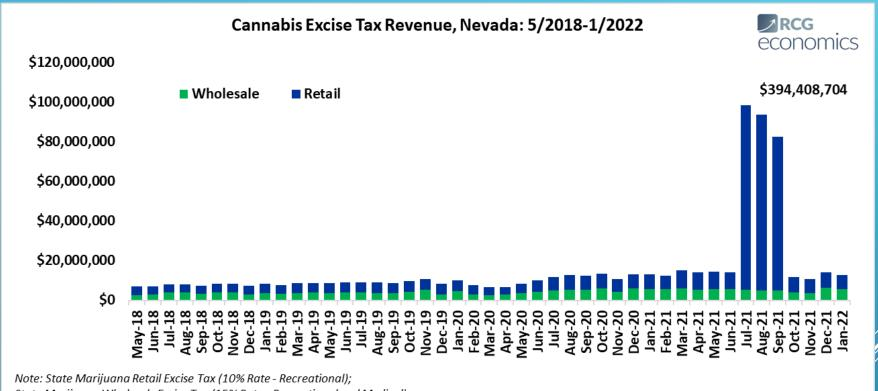
LET'S PAUSE FOR....



Source: Pixabay



Pandemic closures & lots of cash were a boom for cannabis sales; it was fun while it lasted. Demand back to normal (Y-O-Y 2/2021-1/2022

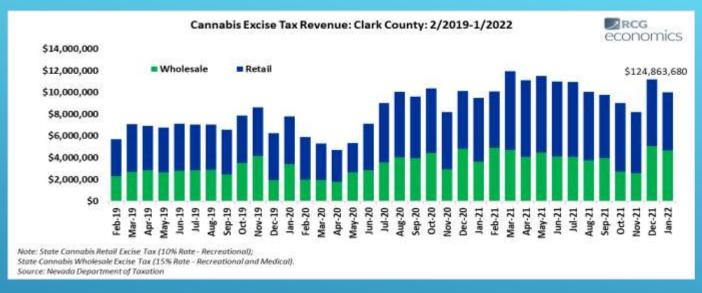


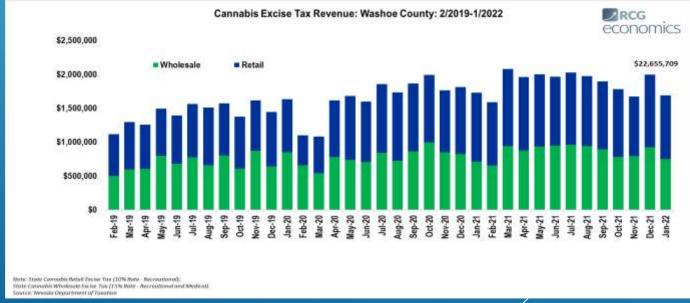
State Marijuana Wholesale Excise Tax (15% Rate - Recreational and Medical).

Source: Nevada Department of Taxation



Y-O-Y Clark & Washoe cannabis sales holding up; wonder why?







2022 NEVADA & MSA JOB MARKETS



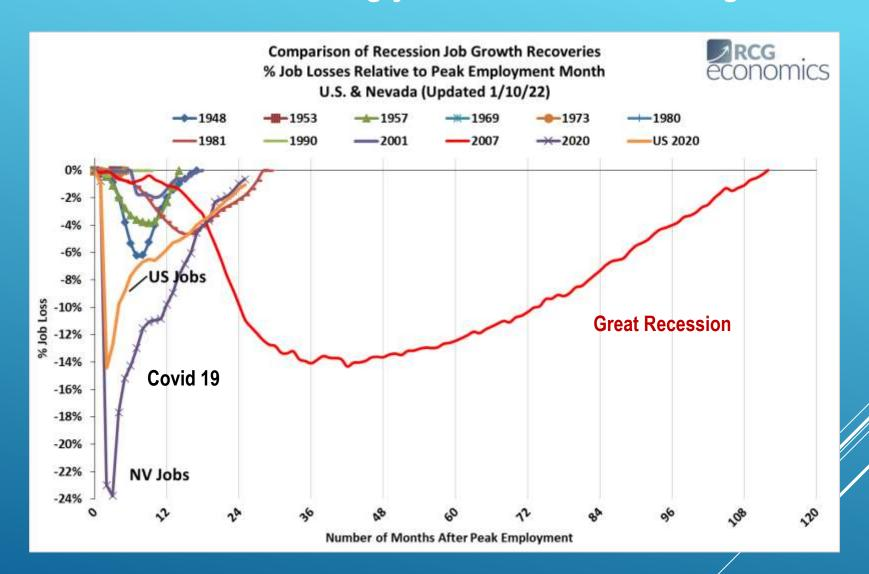
Source: Picserver





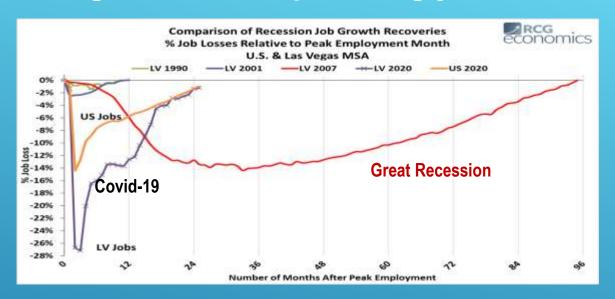
Source: Pix4free

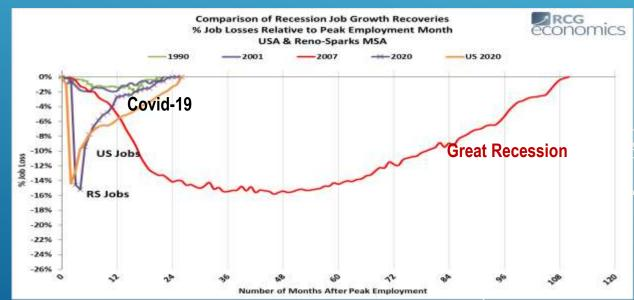
We're about to retire our "ugly chart" for Nevada...again





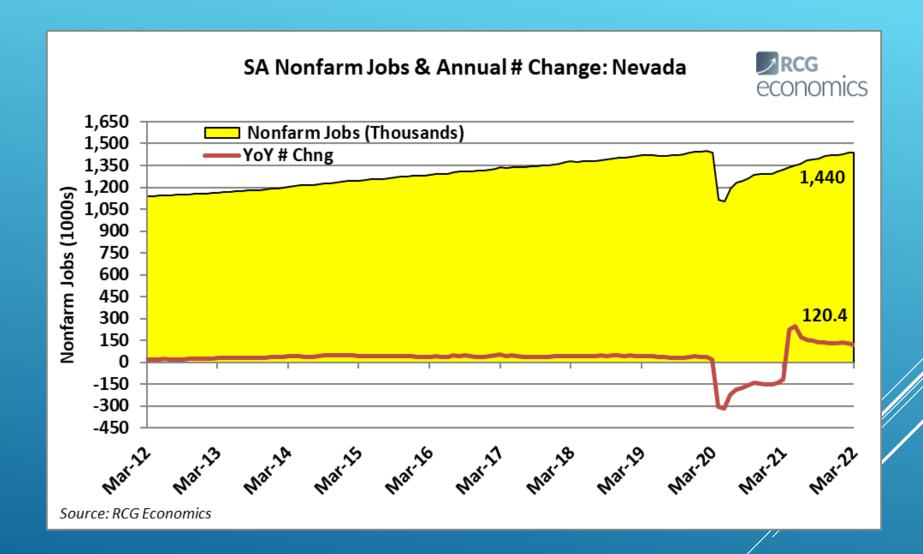
Las Vegas' & Reno-Sparks' ugly charts also going away





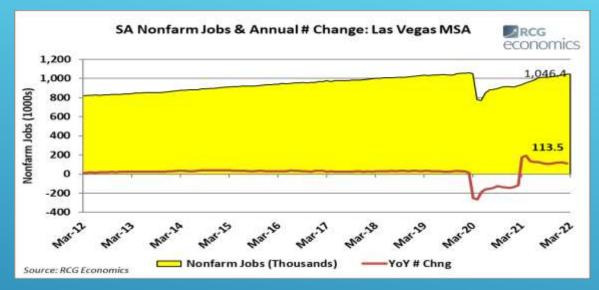


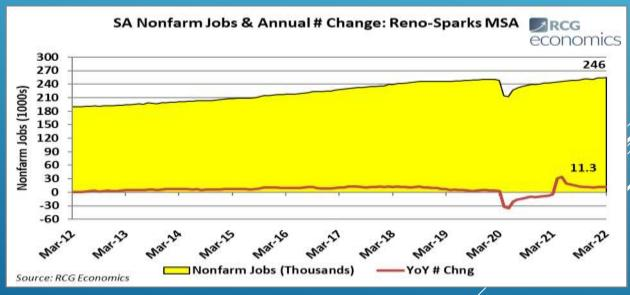
Nevada jobs in March grew at a nice Y-O-Y clip of 120,400 jobs





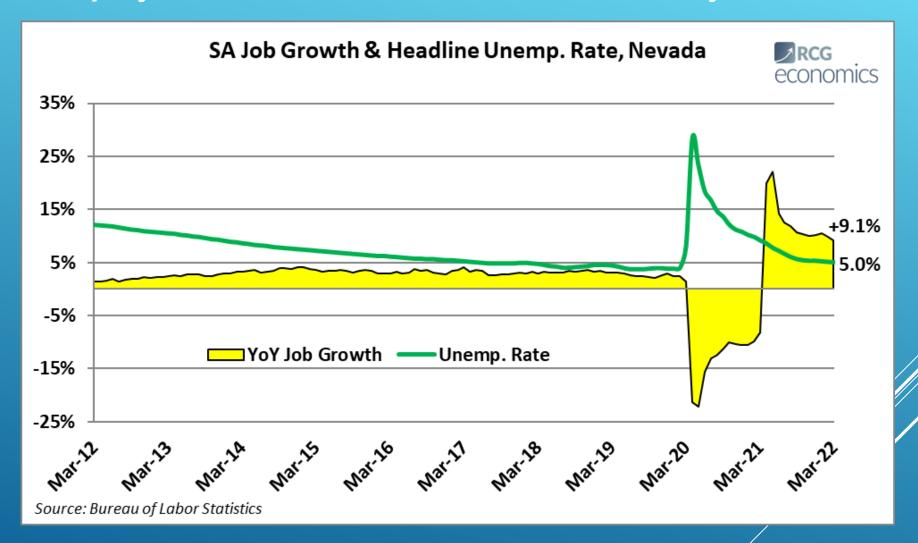
Y-O-Y LV & R-S jobs in March grew nicely 113k & 11K jobs





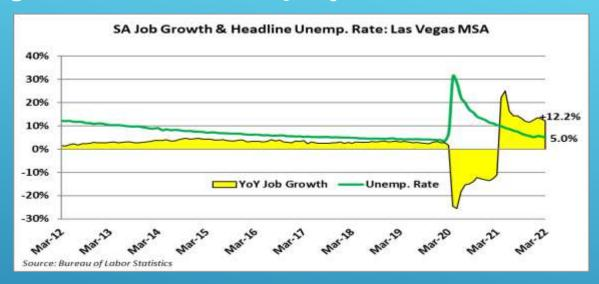


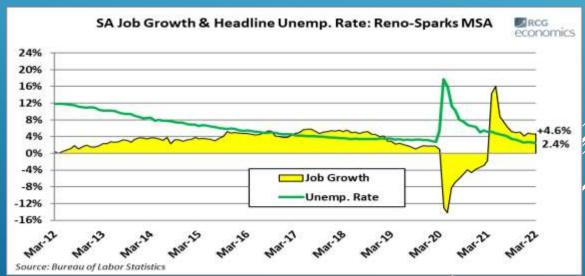
Nevada's jobs growing at nice clip-9.1% Y-O-Y, but rate slowing. Unemployment rate hasn't been at 5% since early 2020





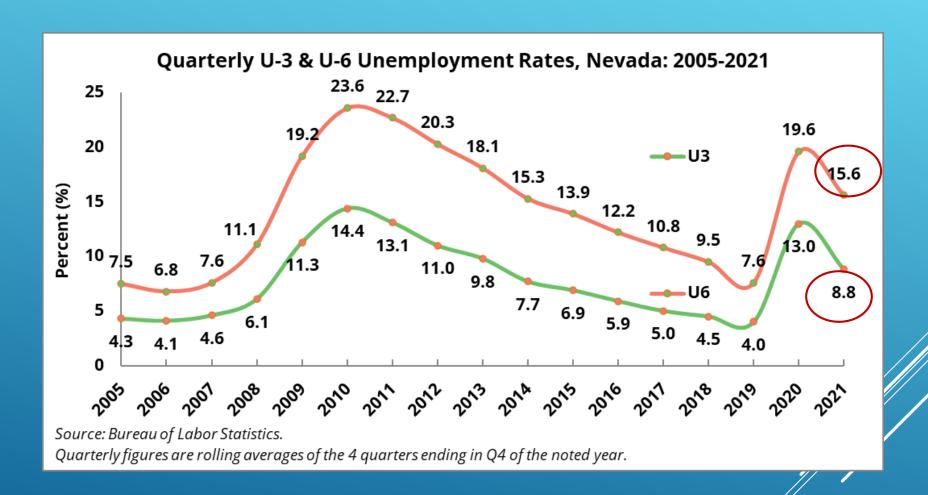
Y-0-Y Vegas March job growth up 12%, Reno-Sparks up 4.6%. Vegas headline unemployment rate – 5% & Reno-Sparks 2.4%!





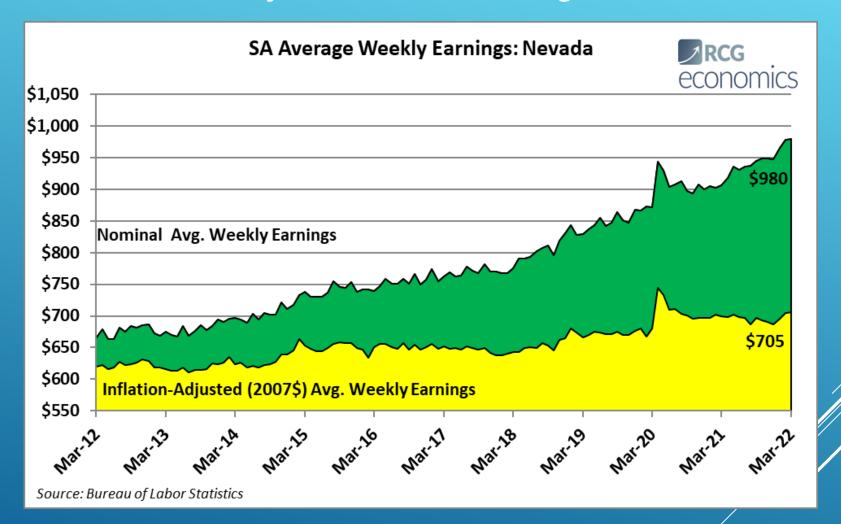


The "real" unemployment rate is typically almost double the "headline" rate



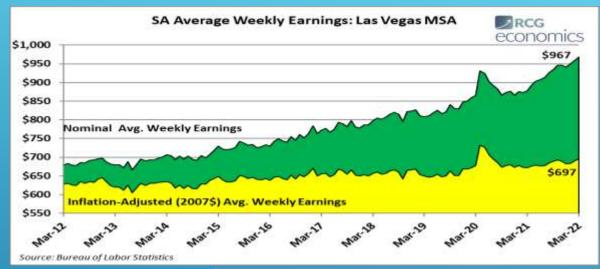


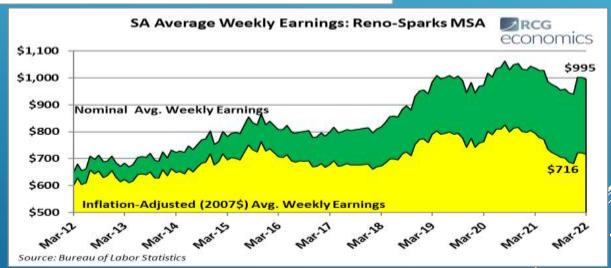
Despite "headline" wages rising, "real" wages still lagging other metrics; mostly because of Las Vegas





LV & R-S: Despite wages rising, "real" metro wages still lagging other metrics







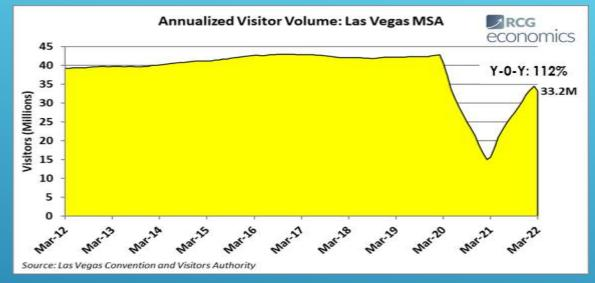
DRILLING DOWN TO LAS VEGAS & RENO-SPARKS MSA

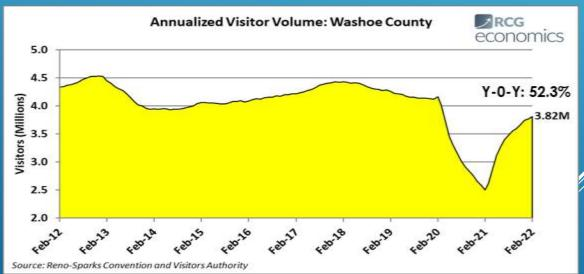


Source: Pix4free



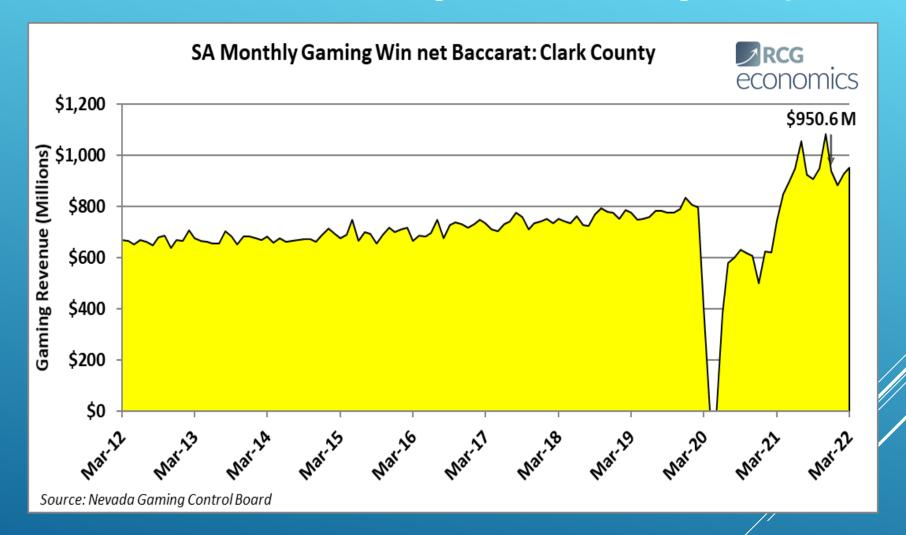
ism #s have roared back but haven't reached prelemic 2020 peak in Vegas & 2008 in Reno-Sparks







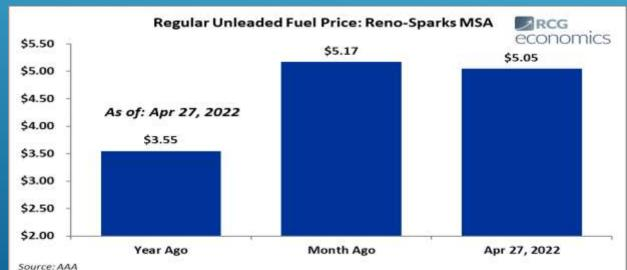
Clark County gaming revenues at historic peaks, consumers flush with cash; American "religion"; the God-right to spend





Gas prices & uncertainty: Y-O-Y gasoline prices in LA & LV up 43%; Reno-Sparks up 42%

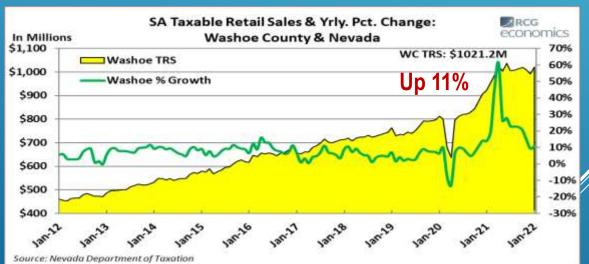






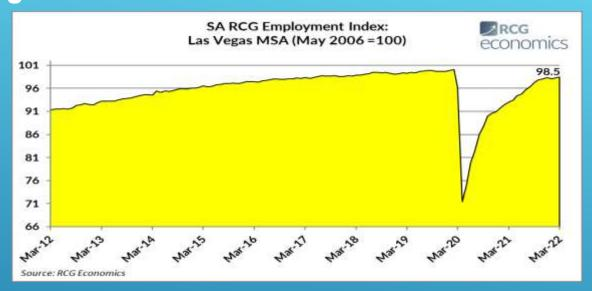
Covid-19 also helped taxable sales in Clark & Washoe Counties as trillions of liquidity was injected in the U.S. economy

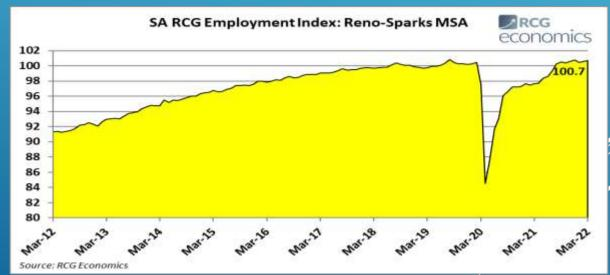






LV & R-S employment indices also moving back to historic highs





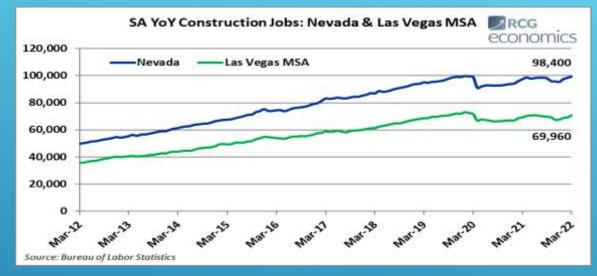


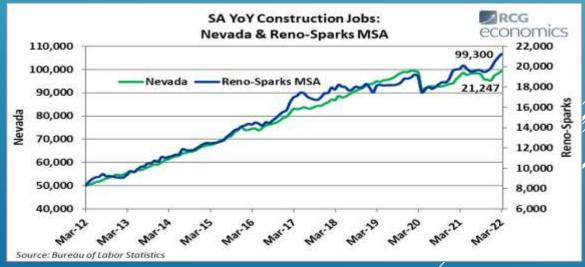
SO HOW IS ONE OF NV'S FAVORITE INDUSTRIES DOING?



Source: Imgflip.com

Construction job growth stabilizing in Las Vegas but growing in Reno-Sparks







THE QUESTION OF LAND SUPPLY

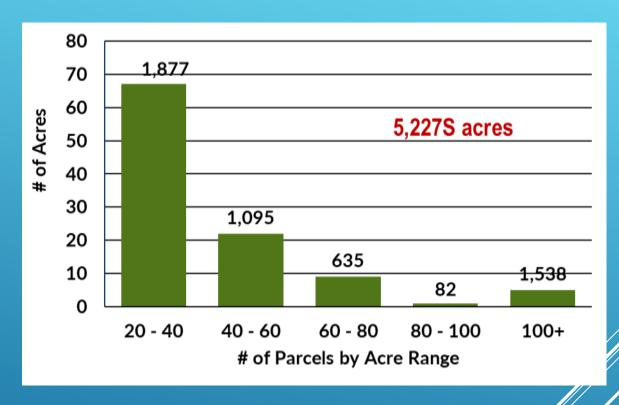


Source: Flickr



Las Vegas Limiting Condition: Privately Owned acres (2020)

- Examining the tiers in detail:
 - No parcels ranked Tier 1. Tier
 1 parcels have 16-20 points
 across the 10 ranking criteria
 - > 36 parcels ranked Tier 2, with 11-15 points
 - 100 parcels ranked Tier 3, with 6-10 points
 - > 24 parcels ranked Tier 4, with 0-5 points
 - About 2,223 acres in Tier 2 parcels



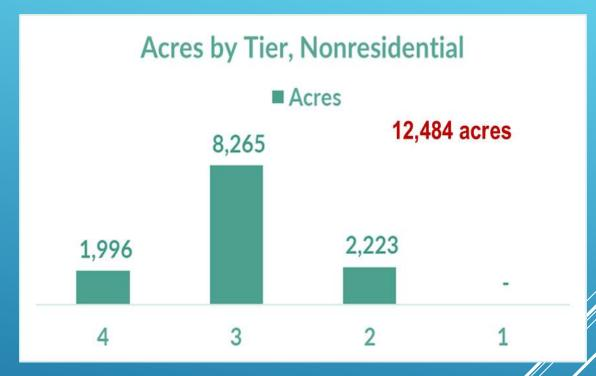
Source: So. Nevada Water Authority, RCG.



Similar story in Reno-Sparks (2020)

Examining the tiers in detail:

- No parcels ranked Tier 1. Tier 1 parcels have 16-20 points across the 10 ranking criteria
- > 36 parcels ranked Tier 2, with 11-15 points
- > 100 parcels ranked Tier 3, with 6-10 points
- > 24 parcels ranked Tier 4, with 0-5 points
- About 2,223 acres in Tier 2 parcels



Source: TMRPA, RCG, Various Counties.



No. & So.'s Nevada Housing Markets



Source: Pix4free.com



Vegas Y-O-Y affordability down -35%, R-S down 18%







WHAT SHOULD KEEP US ALL UP AT NIGHT



Source: Pixabay.com



THE FOCUS SHOULD BE: THE BIG 9

- ✓ Long Term Impact of:
 - 1. Artificial Intelligence, Automation & Robotics
 - 2. Changing Infrastructure Needs
 - 3. Covid Variants
 - 4. Drought, Water Supply & Climate Change
 - 5. Inflation Persistence
 - 6. Land Supply Constraints
 - 7. Shortage of Skilled Workforce
 - 8. Supply Chain Disruptions
 - 9. Wage Stagnation



A FINAL THOUGHT ON ECONOMISTS

"The only thing more dangerous than an amateur economist is a professional economist."

-- Berta's Law of Economics



SHAMELESS PLUGS

Research & Newsletters

- ▼ The Stat Pack
- √ The Fact Pack
- ✓ REITview
- ✓ Nevada Job Flash

www.rcgecon.com





QUESTIONS?

Contact:
John Restrepo
jrestrepo@rcgecon.com

702-967-3188 ext. 101

